## HIGH DENSITY NEXUS RANGER BREAK-AWAY OUTSIDE PANEL MOUNT JACK






SIZE 0


SIZE 1

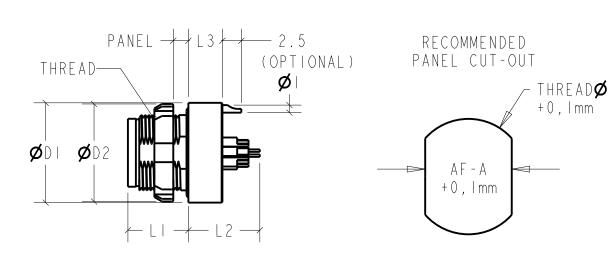
| , | SPECIFICATIONS          |                          |  |  |  |  |  |  |  |
|---|-------------------------|--------------------------|--|--|--|--|--|--|--|
| , | INGRESS RATING          | IP68/Im IP69k WHEN MATED |  |  |  |  |  |  |  |
|   | OPERATING TEMPERATURE   | -51°C TO 125°C           |  |  |  |  |  |  |  |
| > | CORROSION RESISTANCE    | 96Hr SALT FOG            |  |  |  |  |  |  |  |
|   | MECHANICAL ENDURANCE    | 5,000 MATING CYCLES      |  |  |  |  |  |  |  |
|   | CONTACT RESISTANCE      | PIN TO PIN - < IOmOhm    |  |  |  |  |  |  |  |
|   | CONTACT RESISTANCE      | SHELL TO SHELL - <5m0hm  |  |  |  |  |  |  |  |
|   | INSULATION RESISTANCE   | >   0 0 M O h m          |  |  |  |  |  |  |  |
|   | SHIELDING EFFECTIVENESS | >65dB                    |  |  |  |  |  |  |  |
|   | CONTACT MATERIAL        | GOLD PLATED BRASS ALLOY  |  |  |  |  |  |  |  |

## NOTES:

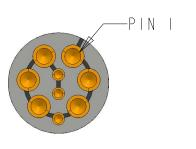
- I. BREAK-AWAY NON-LOCKING MATING
- 2. STANDARD PLATING IS CONDUCTIVE RUTHENIUM
- 3. GROUND TAG IS PROVIDED FOR TERMINATION
  OF SHIELD TO SHELL
- 4. KEYING MUST MATCH MATING CONNECTOR











PATTERN FOR FEMALE CONTACTS \*9-PIN SHOWN FOR REFERENCE\*

## KEYING CONFIGURATIONS

\*PATTERN OF MALE CONNECTOR SHOWN AT CONTACT END\*

A - BROWN B - RED C - BLUE D - GREEN

|      |                   |     |           |     | DWN.BY  | AM              | DATE<br>10/05/20 | MATERIAL            |               |                |           |  |  |
|------|-------------------|-----|-----------|-----|---|-----------------|------------------|---------------------|---------------|----------------|-----------|--|--|
|      |                   |     |           |     | CHECKED   | ВҮ              | DATE             | FINISH              |               |                |           |  |  |
|      |                   |     |           |     | APPR.BY   |                 | DATE             | WEIGHT              | SCALE = 2:1   |                |           |  |  |
| A2   | UPDATE DIMS TABLE |     | 10/03/202 | 4   | -UNLESS OTHERWISE SPECIFIED: DIMENSIONS ARE IN INCHES &/OR [mm] TOLERANCES: |                 |                  | TITLE               |               |                |           |  |  |
| ΑI   | UPDATE DIMS TABLE |     | 10/27/202 | 3   |   |                 |                  | HIGH DENSITY RANGER |               | STAMFORD, CONN |           |  |  |
| A    | NEW RELEASE       |     | 10/05/202 | 3   | DECIMAL   | . XX[X,X]       | . XXX[X,XX       | BREAKWAY PANI       | EL MOUNT JACK | IR             | NX - GKXW |  |  |
| LET. | REVISION          | CN# | DATE      | CHK | FRACTION  | ± X/XX"<br>+ X• |                  | DO NOT SCALE DWG.   | SHEET 1 OF 2  |                | I ONAH    |  |  |



THIS DOCUMENT CONTAINS PROPRIETARY INFORMATION OF NEXUS, INCORPORATED AND SUCH INFORMATION MAY NOT BE DISCLOSED TO OTHERSFOR ANY PURPOSE OR USED FOR ANY PURPOSE WITHOUT THE WRITTEN CONSENT OF NEXUS.